Installations

Kits Help the Handyman


For the homeowner planning to replace an out-of-date or leaking built-in dishwasher, saving the cost of installation could be the difference between buying a deluxe model and an unfeatured

Self-installation by the home handyman, therefore could be the way to keep a homemaker happy while staying within a budget.

To help the handyman replace most old built-in dishwashers on their last legs with a new General Electric built-in model, the appliance maker has developed a do-it-yourself dishwasher replacement

The kit contains all the parts, such as rubber drain hose and clamps, copper water line, brass elbows and unions and electrical connectors, needed for a typical installation that includes removal of the old appliance, alteration of the existing plumbing and electric supply, and wiring and installation of the new General Electric built-in dishwasher. An electrical test light is also provided in the kit. The only installation tools normally needed are a screwdriver, wire cutter, tube cutter and a crescent wrench; no soldering is required.

Detailed instructions, diagrams and illustrations on the backside of the kit take the do-it-yourselfer through the 17 steps of removal and replacement



with particular attention to safety and proper installation preparation pro-

Steps 1-7 cover removal of the old dishwasher, starting with the water and electricity shut-off. The electric test light is used to be sure the correct circuit breaker has been thrown.

Removal is completed by disassembling electrical connectors, disconnecting the water supply line and drain hose, and removal of screws or fasteners that hold the dishwasher in place.

Now the handyman is ready to prepare for installation of the new General Electric dishwasher. Steps 8-11 and the accompanying eight illustrations show how to alter the existing electric supply, hot water inlet plumbing, and drain connections.

operating the new General Electric dishwasher, a re-check of all connections is recommended. The dishwasher is then started, according to instructions in the Use & Care booklet, and a. check is made for leaks after one complete cycle.



You'll love it! Located on Middle Cheshire & Nott Rds. in the Scenic Canandaigua area.

LIMITED

AMOUNT OF 81/4 % MONEY AVAILABLE

MORTGAGE

PRICES START AT \$29,900. ... as little as \$1495. down, 30 year mortgage 3 & 4 BEDROOM SINGLE FAMILY HOMES

For Information Call or Write:

3D MIDDLE ACRES

183 S. MAIN STREET CANANDAIGUA, N.Y. 14424 315-394-6278 or 394-7273 STOP OUT AND INSPECT OUR MODELS **OPEN DAILY 1 TO 6**

Mud Today Mow Tomorrow

Batavia Turf Farms Inc. Batavia, N.Y.

NO JOB TOO LARGE TOO SMALL

RESIDENTIAL

FREE INSTALLATION ESTIMATES FROM

SOD INSTALLATION DIVISION Batavia TURF FARMS INC.

• SCHOOLS • PLAYGROUNDS • FOOTBALL FIELDS

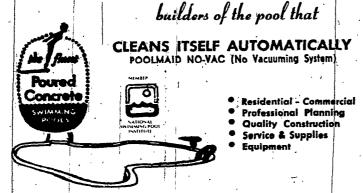
• APARTMENTS

• CEMETERY PLOTS

Call 716-343-2828

BATAVIA, NEW YORK 14020

"One of New York State's Largest Growers'



377-1410 If No Ans. 377-5366

19 Briggs Ave., Fairport, N. Y.

If you're proud of your home call us, We're proud of our work



HOME REPAIR SERVICE 4404 LAKE AVE., ROCH., N.Y.


"Full Service With Integrity"

621-4750

Expert Workmanship On Every Job

KITCHENS - BASEMENT ROOMS BATHROOMS - ROOFING - SIDING FAMILY ROOMS - ADDITIONS - DORMERS SUN PORCHES • PATIOS • GARAGES

also, all the repair jobs you can't get anyone to do. Free Estimates • Reasonable Prices • Fully Insured



KEELER PARK . Come up to Modern Living

Keeler Park Apartments, located at the junction of the Keeler Expressway and Hudson Avenue, offers 16 floors of convenient living: brand new electric range, individually controlled heat spacious, sunny rooms. Onsite parking, two laundromats and community rooms for elderly and children add to the concept of total modern living. For applicants qualifying within income limitations, rent, including all utilities is:

One Bedroom—\$160

Two bedrooms—^{\$180}

Call 338-3400 for further information and appointment. Open afternoons, seven days a week.

INNI KATALIAN MATALIAN MATA